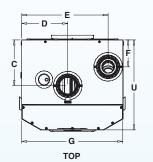
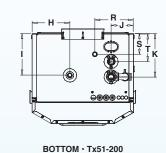
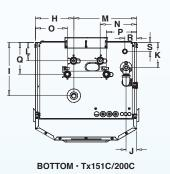
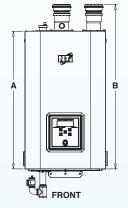
TRINITY TX DIMENSIONS & SPECIFICATIONS









DIMENSIONS (INCHES)

MODEL		В	С	D	Е	F	G	Н	1	J	K	L	М	N	0		Q	R	S	Т	U
MODEL	HEIC	SHTS	FL	UE	AIR II	NLET	WIDTH	GAS (ONN.	OUTLE	Γ/RELIEF	D	HW CON	N.	LOW LO:	SS HEADEI	R CONN.	CONDENSATE		INLET	DEPTH
TX51		8-1/8	8-1/8		4-3/4		6-3/4	7-3/8	4	7-3/4	NA	NA	NA	NA	NA	NA	6-7/8	3-5/8	5	16	
TX81			7-7/8	8-1/8		4-3/4		6-3/4	7-3/8	4	7-3/4	NA	NA	NA	NA	NA	NA	6-7/8	3-5/8	5	16
TX101			6-1/2	8-1/8		4-3/4		6-3/4	7-3/8	4	7-3/4	NA	NA	NA	NA	NA	NA	6-7/8	3-5/8	5	16
TX151	30-3/4	37-1/4	5-1/8	8-1/8	15-3/8	4-3/4	18	6-3/4	7-3/8	4	7-3/4	NA	NA	NA	NA	NA	NA	6-7/8	3-5/8	2-1/4	16
TX151C			7-7/8	8-1/8		7-1/2		6-3/4	9-5/8	1-7/8	4-1/2	3-1/4	11-1/4	6-1/2	5-3/4	5-3/8	5-3/4	2-1/8	2-1/8	NA	16
TX200			5-1/8	7-3/8		7-7/8		6-7/8	8-7/8	3-1/4	9	NA	NA	NA	NA	NA	NA	6-7/8	3-7/8	2-1/4	17-3/8
TX200C			5-1/8	7-3/8		7-7/8		6-7/8	8-7/8	1-7/8	4-1/2	3-1/4	11-1/4	6-1/2	5-3/4	5-3/8	5-3/4	1-5/8	1-5/8	NA	17-3/8

SPECIFICATIONS

82 TX81 75 65 10.3 NA TX101 12.6 92 80 86 NA TX151 18.9 151 138 (FEMALE) (MALE) TX200 24.9 183 109 80 151 74 64 3/4 TX151C 18.9 96 120 TX200C 24.9 120 199 111

DOMESTIC HOT WATER PERFORMANCE

DHW Tei	mp (°F)	DHW Flow (GPM)						
Inlet	Outlet	Tx151C	Tx200C					
50	100	5.4	7.2					
50	110	4.5	6.0					
50	120	3.9	5.1					
50	130	3.4	4.5					
Higher flow rates require a thermostatic mixing								

EFFICIENT

SAVE THE PLANET: The Tx can reduce greenhouse gas (GHG) emissions by up to 50% and lead to a reduction of 2.5 tons of GHGs, equivalent to two acres of, or 280, trees.

SAVE MONEY: Savings of up to 40% on heating bills due to superior efficiency. If you pay \$1,800 annually, you could save \$720 a year, or \$3,600 in five years.

DEPENDABLE

At NTI, we manufacture all of our boilers to the highest industry standards. Our in-factory Quality Control tests are the most rigorous in the industry. Every Tx boiler is factory run and calibrated for optimal performance. Our limited lifetime warranty provides you with the assurance of years of worry-free operation and our Technical Support is second-to-none in the industry.



DISTRIBUTED BY:













30 Stonegate Drive, Saint John New Brunswick E2H 0A4 Canada Tel: 506-657-6000 Toll-free: 800-688-2575 Fax: 506-432-1135

ntiboilers.com

TRINITY

The Evolution of High Efficiency Condensing Boilers

High efficiency stainless steel boiler Models from 57,000 to 199,000 BTU/Hr Available in a combi version Fully modulating with 8:1 turndown Advanced outdoor reset control Venting to 150' on most models 2" venting on most models up to 100' Up to 95% AFUE





^{*} Combi CH connections are sweat joint.

Standard Features

- Built and certified as a heating boiler
- Pre-wired for use with indirect water heater
- High efficiency stainless steel boiler
- All components are quick release type
- Advanced integrated control with:
 - Full automatic modulation
 - Outdoor reset
 - Lead-Lag capable
 - Low pressure cutoff
 - Easy programmable display
 - OD reset boost feature
 - Warm weather shutdown (WWSD)
 - Compatible with indirect tank sensor
 - Diagnostic logging
- Easy wire connection strip
- Fully packaged and wired assembly
- Propane conversion kit
- Auto air vent
- No-glue universal vent connections (accepts PPs and PVC)
- Three pump outputs
- Exhaust vent test port
- 120V power receptacle
- Certified ANSI Z21.13





Innovative Design

The engineering elegance of the Tx is unmatched. The control panel is hinged to provide easy access to the field wiring connectors, and internal components.



Engineering Elegance

The Tx has been engineered to make installation, setup and service easy. Service ports, test receptacles, easy access, and quick release components make the Tx unmatched in the industry.



Combi Application

The 151 and 200 are available in a combiversion, whereby the boiler can provide both space heating and domestic hot water. The boiler gives full capacity in heating and DHW modes.

Features

- Low loss header manifold (primary loop)
- Internal primary circulator
- Boiler gives full capacity in heating and DHW mode
- All components are quick connecting for servicing
- Fully integrated plumbing
- DHW heat exchanger
- · DHW flow sensor
- DHW temperature sensor
- Flow diverter valve
- Advanced operating control, including:
- DHW priority
- DHW preheating
- Modulation to DHW temperature
- Electronic tempering

Efficient Performance

Features a patented Ferritic SS ASME heat exchanger. The state-of-the-art Metal Fibre burner provides the optimum ignition, and turn down modulation.

Boiler Features

- Easy to install and maintain
- · High efficiency stainless steel boiler
- All water connections are located on the bottom
- Fully modulating combustion system
- Condensate pump receptacle
- Wall mount configuration with available floor stand
- No-glue universal vent connections (accepts PPs and PVC)
- On-off power service switch
- High quality appliance metallic clear coat finish
- ASME certified boiler
- Certified ANSI Z21.13

Controller Features

- Ultimate controllability with the advanced Tx controller
- Outdoor reset temperature operation
- Our Lead-Lag cascade system maximizes efficient operation
- Detailed troubleshooting information (self diagnostic display)
- Increased boiler and system efficiency
- DHW and central heat modulation limiting
- Installer adjustable modulation ranges
- 4-20mA heat input for setpoint or modulation control*
- Freeze protection parameters
- Warm weather shutdown

^{*} Note: 4-20mA (or 0-10V) burner control is only available with an additional control.